MORNSUN®

1W isolated DC-DC converter
Fixed input voltage, unregulated dual output









FEATURES

- Continuous short-circuit protection
- No-load input current as low as 8mA
- Operating ambient temperature range: -40°C to +85°C
- I/O isolation test voltage 3k VDC
- Industry standard pin-out
- Compact SIP package
- Designed to meet UL62368 safety standards
- EN62368 approved

IEO5_KS-1WR3 series are specially designed for applications where an isolated voltage is required in a distributed power supply system. They are suitable for occasions of: pre-interference isolation, ground interference elimination, pure digital circuit, voltage isolation conversion circuits, general low frequency analog circuit, relay drive circuit, etc.

Selection G	uide						
	Part No.	Input Voltage (VDC)	Output		Full Load	Capacitive	
Certification		Nominal	Voltage	Current (mA)	Efficiency (%) Min./Typ.	Load (µF) Max.	
		(Range)	(VDC)	Max./Min.	ιν, ιγρ.	IVIQX.	
	IE0505KS-1WR3	5 (4.75-5.25)	±5	±100/±10	64/68	1200	
CE	IE0509KS-1WR3		±9	±56/±6	65/69	470	
CE	IE0512KS-1WR3		±12	±42/±4	66/70	100	
	IE0515KS-1WR3		±15	±33/±3	66/70	100	

Input Specifications						
Item	Operating Condition	Operating Conditions		Тур.	Max.	Unit
		5VDC output		294/11	313/20	
Input Current (full load / no-load)	5VDC input	9VDC output		290/8	308/25	mA
		12VDC/15VDC output	-	285/20	303/40	
Reflected Ripple Current*		·		30		mA
Input Filter				Capacit	ance filter	
Hot Plug				Unav	ailable	
Note: * Reflected ripple current testing method please see DC-DC Converter Application Notes for specific operation.						

Output Specifications	3				
Item	Operating Conditions	Min.	Тур.	Max.	Unit
Voltage Accuracy	full load		-	±3	
Linear Regulation	Input voltage change: ±1%			±0.25	%
Load Regulation	10%-100% load	-	-	±2	1
Ripple*	00MHz	_	30	75	
Noise*	20MHz bandwidth		60	100	mVp-p
Temperature Coefficient	full load		_	±0.03	%/℃
Short-circuit Protection Continuous, self-recovery					
Note: * The "parallel cable" method	d is used for Ripple and Noise test, please refer to DC-DC Co	nverter Application Notes for	or specific in	formation.	

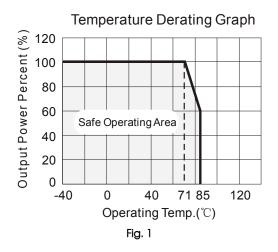
MORNSUN®

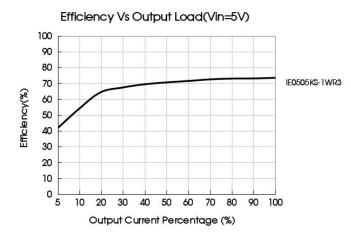
General Specification	ns				
Item	Operating Conditions	Min.	Тур.	Max.	Unit
Isolation	Input-output Electric Strength Test for 1 minute with a leakage current of 1mA max.	3000	_		VDC
Insulation Resistance	Input-output resistance at 500VDC	1000	-		M Ω
Isolation Capacitance	Input-output capacitance at 100kHz/0.1V		20	-	pF
Operating Temperature	Derating when operating temperature ≥71°C, (See Fig. 1)	-40	-	85	
Storage Temperature		-55	-	125	
Case Temperature Rise	Ta =25°C		25		_ ℃
Pin Soldering Resistance Temperature	Soldering spot is 1.5mm away from case for 10 seconds			300	
Storage Humidity	Non-condensing	-	_	95	%RH
Switching Frequency	Full load, nominal input voltage	-	250		KHz
MTBF	MIL-HDBK-217F@25°C	3500			K hours

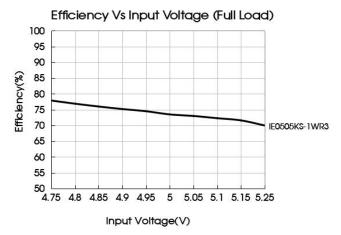
Mechanical Specifications			
Case Material	Black plastic; flame-retardant and heat-resistant (UL94-V0)		
Dimensions	27.50 x 9.50 x 12.00mm		
Weight	5.2g(Typ.)		
Cooling Method	Free air convection		

Electromagnetic Compatibility (EMC)					
Emissions	CE	CISPR32/EN55032 CLASS B (see Fig. 3 for recommended circuit)			
ETTISSIOTIS	RE	CISPR32/EN55032 CLASS B (see Fig. 3 for recommended circuit)			
Immunity	ESD	IEC/EN61000-4-2 Air ±8kV , Contact ±4kV perf. Criteria B			

Typical Characteristic Curves





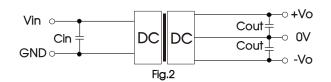


Design Reference

1. Typical application circuit

Input and/or output ripple can be further reduced, by connecting a filter capacitor from the input and/or output terminals to ground as shown in Fig.2.

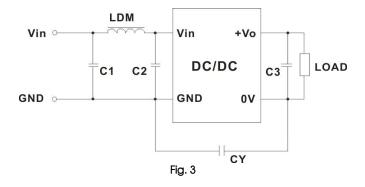
Choosing suitable filter capacitor values is very important for a smooth operation of the modules, particularly to avoid start-up problems caused by capacitor values that are too high. For recommended input and output capacitor values refer to Table 1.



Recommended capacitive load value table (Table 1)

Vin(VDC)	Cin(µF)	Vo (VDC)	Cout(µF)	
5	5 4.7 ±5		4.7	
		±9/±12	2.2	
		±15	1	

2. EMC (CLASS B) compliance circuit



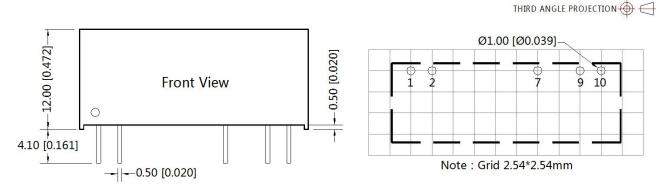
EMC recommended circuit value table (Table 2)

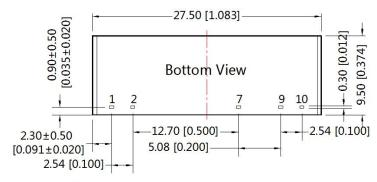
Input voltage	Output voltage (VDC)		5/9	12/15
		C1/C2	4.7µF /25V	4.7µF /25V
	EMI	СУ		1nF/4KVDC VISHAY HGZ102MBP TDK CD45-E2GA102M-GKA
	-	C3	Refer to the Cout in table 1	
		LDM		6.8µH

Note: In the case of actual use, the requirements for EMI are high, it is subject to CY (1nF/4kV).

3. For additional information, please refer to DC-DC converter application notes on www.mornsun-power.com

Dimensions and Recommended Layout





Pin-Out				
Pin	Function			
1	Vin			
2	GND			
7	+Vo			
9	-Vo			
10	0V			

Note: Unit :mm[inch]

Pin section tolerances :±0.10[±0.004] General tolerances:±0.25[±0.010]

Notes:

- 1. For additional information on Product Packaging please refer to www.mornsun-power.com. Packaging bag number 58200015;
- 2. If the product is not operated within the required load range, the product performance cannot be guaranteed to comply with all parameters in the datasheet;
- 3. The maximum capacitive load offered were tested at input voltage range and full load;
- 4. Unless otherwise specified, parameters in this datasheet were measured under the conditions of Ta=25°C, humidity<75%RH with nominal input voltage and rated output load;
- 5. All index testing methods in this datasheet are based on our company corporate standards;
- 6. We can provide product customization service, please contact our technicians directly for specific information;
- 7. Products are related to laws and regulations: see "Features" and "EMC";
- 8. Our products shall be classified according to ISO14001 and related environmental laws and regulations, and shall be handled by qualified units.

MORNSUN Guangzhou Science & Technology Co., Ltd.

Address: No. 5, Kehui St. 1, Kehui Development Center, Science Ave., Guangzhou Science City, Huangpu District, Guangzhou, P. R. China Tel: 86-20-38601850 Fax: 86-20-38601272 E-mail: info@mornsun.cn www.mornsun-power.com

MORNSUN®

MORNSUN GUANGZHOU SCIENCE & TECHNOLOGY CO.,LTD.