



























Features

- · Constant Current mode output with multiple levels selectable by dip switch
- · Flicker free design
- · Plastic housing with class II design
- · Functions: Bluetooth low energy mesh Synchronization up to 10 units
- 3 years warranty

Applications

- LED indoor lighting
- LED office lighting
- · LED architectural lighting
- LED panel lighting
- LED commercial lighting
- Intelligent lighting control

Description

LCM-25 IoT series is a 25W AC/DC constant current mode output LED driver featuring the multiple levels selectable by dip switch and integration with Bluetooth control solution.LCM-25 IoT operates from 180~277VAC and offers different current levels ranging between 350mA and 1050mA. Thanks to the efficiency up to 84.5%, with the fanless design, the entire series is able to operate for -20°C ~+85°C case temperature under free air convection. In addition, LCM-25 IoT is designed with synchronization Function, so as to provide the optimal design flexibility for LED lighting system and upgrade lighting to be an intelligent lighting system.

Model Encoding



IoT wireless Module brand and solution

Brand	Solution	Wireless standard	Note
Casambi	BLE	Bluetooth low energy mesh 2.4GHz protocol	By request
Tuya	TY1	Bluetooth low energy mesh 2.4GHz protocol	By request
Silvair	SVA	Bluetooth low energy mesh 2.4GHz protocol	By request

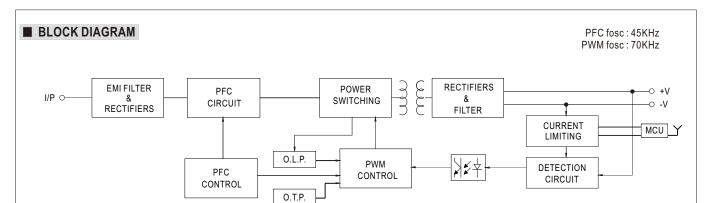


25W Wireless Lighting Constant Current LED Driver Solution

SPECIFICATION

MODEL		LCM-25						
auppen		Current level selectable via DIP switch, please refer to DIP SWITCH TABLE" section						
	CURRENT LEVEL	350mA	500mA	600mA	700mA(default)	900mA	1050mA	
	RATED POWER	18.9W	25.2W					
OUTPUT	DC VOLTAGE RANGE	6 ~ 54V	6 ~ 50V	6 ~ 42V	6 ~ 36V	6 ~ 28V	6 ~ 24V	
	OPEN CIRCUIT VOLTAGE (max.)	59V			41V		·	
	CURRENT RIPPLE	5.0% max. @rated current						
	CURRENT TOLERANCE	±5%	±5%					
	VOLTAGE RANGE Note.2	180 ~ 277VAC 254 ~ 380VDC (Please refer to "STATIC CHARACTERISTIC" section)						
	FREQUENCY RANGE	47 ~ 63Hz						
	POWER FACTOR (Typ.)	PF≥0.94/230VAC, PF≥0.91/277VAC@full load (Please refer to "POWER FACTOR (PF) CHARACTERISTIC" section)						
	TOTAL HARMONIC DISTORTION	THD<20%(@load≧50%/230VAC; @load≧75%/277VAC) (Please refer to "TOTAL HARMONIC DISTORTION(THD)" section)						
INPUT	EFFICIENCY (Typ.) Note.4	84.5%						
	AC CURRENT (Typ.)	0.17A/230VAC 0.15A/277VAC						
	INRUSH CURRENT (Typ.)	COLD START 20	A(twidth=260µs meas	sured at 50% Ipeak) at 23	30VAC; Per NEMA 410			
	MAX. No. of PSUs on 16A CIRCUIT BREAKER	26 units (circuit breaker of type B) / 44 units (circuit breaker of type C) at 230VAC						
	LEAKAGE CURRENT	<0.5mA/240VAC						
	STANDBY POWER CONSUMPTION Note.8	<1W						
PROTECTION	SHORT CIRCUIT	Constant current limiting, recovers automatically after fault condition is removed						
	OVER TEMPERATURE	Shut down o/p voltage, recovers automatically after temperature goes down						
	WIRELESS PROTOCOL	Bluetooth low e	nergy 2.4GHz proto	ocol				
FUNCTION	DIMMING RANGE Note.9		ım dimming level:6					
	SYNCHRONIZATION	Please refer to "SYNCHRONIZATION OPERATION" section						
	WORKING TEMP.	Tcase=-20 ~ +85°C (Please refer to "OUTPUT LOAD vs TEMPERATURE" section)						
	MAX. CASE TEMP.	Tcase=+85°C						
ENVIRONMENT	WORKING HUMIDITY	20 ~ 90% RH noi						
	STORAGE TEMP., HUMIDITY	-40 ~ +80°C, 10						
	TEMP. COEFFICIENT	±0.03%/℃ (0	= /					
	VIBRATION	10 ~ 500Hz, 2G	10min./1cycle, perio	d for 60min. each alor	g X, Y, Z axes			
	SAFETY STANDARDS	UL8750(except for DA2-Type), CSA C22.2 NO.250.0-08, ENEC BS EN/EN61347-1, BS EN/EN61347-2-13, BS EN/EN62384 independent, GB19510.14, GB19510.1, BIS IS15885, EAC TP TC 004 approved						
SAFETY &	WITHSTAND VOLTAGE	I/P-O/P:3.75KVAC						
EMC	ISOLATION RESISTANCE	I/P-O/P:>100M Ohms / 500VDC / 25°C / 70% RH						
	EMC EMISSION Note.6	Compliance to BS EN/EN55015, BS EN/EN61000-3-2 Class C(@load ≥ 50%); BS EN/EN61000-3-3; GB17625.1,GB17743, EAC TP TC 020						
	EMC IMMUNITY	Compliance to BS EN/EN61000-4-2,3,4,5,6,8,11, BS EN/EN61547, light industry level(surge immunity Line-Line 2KV), EAC TP TC 020						
OTUEDO	MTBF	213.3K hrs min.	MIL-HDBK-217F	(200)				
OTHERS	DIMENSION	105*68*23mm (l						
PACKING 0.17Kg; 72pcs/13.2Kg/1.04CUFT 1. All parameters NOT specially mentioned are measured at 230VAC input, rated current and 25°C of ambient ten					mnerature			
NOTE	 De-rating may be needed under low input voltages. Please refer to "STATIC CHARACTERISTIC" sections for details. Length of set up time is measured at first cold start. Turning ON/OFF the driver may lead to increase of the set up time. Efficiency is measured at 500mA/50V output set by DIP switch. Standby power consumption is measured at 230VAC. The driver is considered as a component that will be operated in combination with final equipment. Since EMC performance will be affected by the complete installation, the final equipment manufacturers must re-qualify EMC Directive on the complete installation again. The ambient temperature derating of 3.5°C/1000m with fanless models and of 5°C/1000m with fan models for operating altitude higher than 2000m(6500f 8. The standby power consumption does not need to meet ErP due to the integrated wireless transmitter which is working all the time. The dimming memory function needs at least 5 seconds to complete. The matching mode of TY1 type is on-off-on-off-on by AC or DC power To fulfill requirements of the latest ErP regulation for lighting fixtures, this LED power supply can only be used behind a switch without permanently connected to the mains. Product Liability Disclaimer: For detailed information, please refer to https://www.meanwell.com/serviceDisclaimer.aspx 							

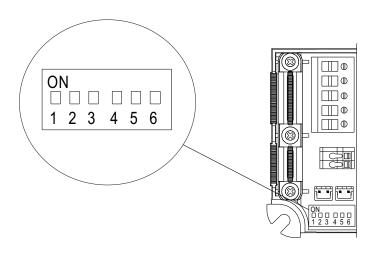




■ DIP SWITCH TABLE

• LCM-25 IoT series is a multiple-stage constant current driver, selection of output current through DIP switch is exhibited below.

lo DIP S.W.	1	2	3	4	5	6
350mA						
500mA	ON					
600mA	ON	ON				
700mA(factory default)	ON	ON	ON			ON
900mA	ON	ON	ON	ON		ON
1050mA	ON	ON	ON	ON	ON	ON



NOTE: For more output current is selectable, please contact MEANWELL for details



■ DIMMING OPERATION

★Bluetooth control

 To be used through APP available on Apple Store and Google Play Store for iOS and Android. Search: BLE with Casambi/TY1 with Smart Life/SVA with Silvair Example:





The APP for BLE type is "Casambi" The APP for TY1 type is "Smart Life" The APP for SVA type is "Silvair"









■ OFFICIAL WEBSITE AND ECOSYSTEM INFORMATION

CASAMBI

The real time Bluetooth IC temperature is shown in the APP. In case it reaches above 72 °C (equivalent to Tc 85°C), the driver will be turn off to provide a protection. In case the units is cooled down, it can be manually turn ON and back to normal operation again.

NOTE: 1.This software temperature protection is an extra independent function from driver its own hardware over temperature protection(when it is enabled, it needs re-AC power on to recover).

2.In general the software temperature protection is triggered before the hardware one when in over temperature.

3.Website: https://www.casambi.com



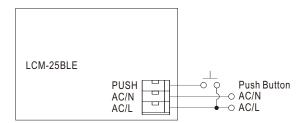
NOTE: 1.Website: https://www.tuya.com

SILVAIR

NOTE: 1.Website: https://www.silvair.com



■ PUSH DIMMING FUNCTION



☆Freely assignable (push) input(Push dimming function only for BLE)

• The LCM BLE series also has one freely assignable AC mains (push) input. As with a CASAMBI sensor module, control pulses can be defined here (e.g. "controls a luminaire"; "controls an element"; "controls a group"; "controls scenes"; "controls all luminaires"; "change scenes"). See the reference connection figure in the above.

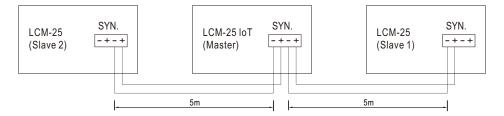
■ SYNCHRONIZATION OPERATION

• Synchronization up to 10 drivers (1 master + 9 slaves)

• Dimming operating range: 10%~100%

Sync cable length : < 5mSync cable type : Flat cable

• Sync cable cross section area: 22 – 24 AWG (0.2~0.3mm²)

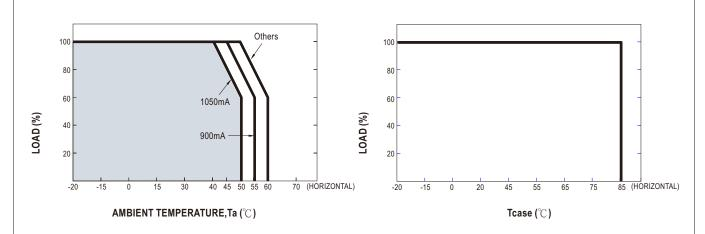


NOTE: 1. Please make sure all units are set to 100% dimming setting (factory default) before synchronizing.

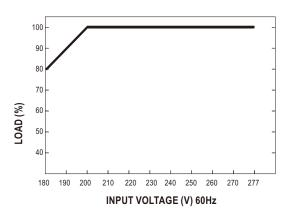
2. Min. Dimming operating range depends on dimmer setting.



■ OUTPUT LOAD vs TEMPERATURE

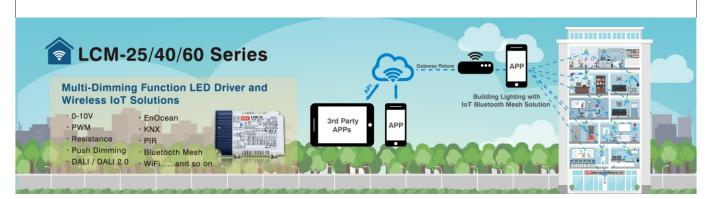


■ STATIC CHARACTERISTIC

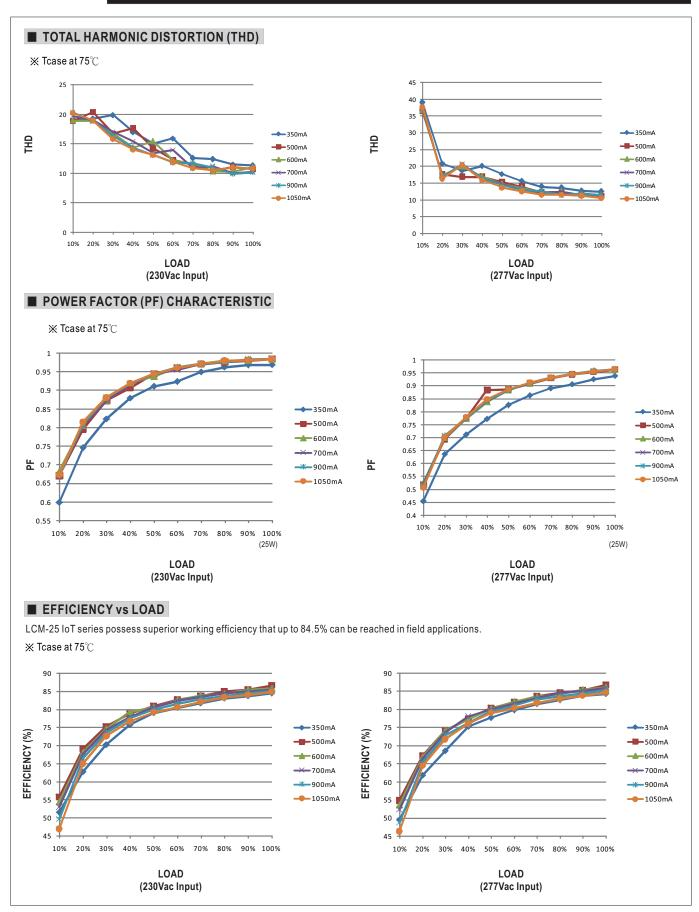


X De-rating is needed under low input voltage.

■ Bluetooth mesh LED driver for intelligent lighting Application





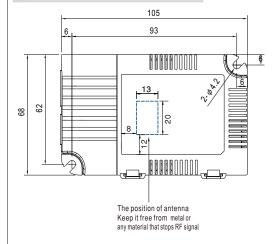


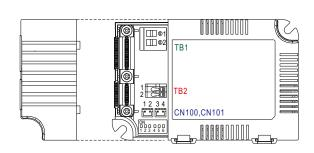
Unit:mm

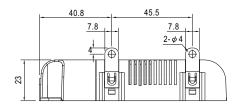
Case No.LCM-25

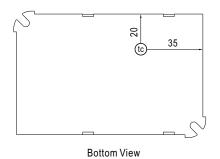


■ MECHANICAL SPECIFICATION









• tc : Max. Case Temperature < 85°C

orall Terminal Pin No. Assignment(TB1)(Input)

Pin No.	Assignment
1	AC/L
2	AC/N
3	PUSH(BLE only)

X Terminal Pin No. Assignment(TB2) (Output)

	0
Pin No.	Assignment
1	+V
2	-V

※SYN. Connector(CN100/CN101):

Pin No.	Assignment	Mating Housing	Terminal
1, 3	_	JST PHR-2	JST SPH-002T-P0.5S
2, 4	+	or equivalent	or equivalent

Note: Please use wires with a cross section of $0.5\sim2.5$ mm² ($14\sim20$ AWG) for TB1 and wires with a cross section of $0.5\sim1.5$ mm² ($16\sim20$ AWG) for TB2. Please use wires with a cross section of $0.126\sim0.205$ mm² ($24\sim26$ AWG) for CN100/CN101

■ INSTALLATION MANUAL

Please refer to: http://www.meanwell.com/manual.html