Signal conditioning modules TEMxxxxAN Series

MORNSUN®

Signal conditioning modules



RoHS





FEATURES

- Two-port isolation (signal input and signal output)
- High accuracy of 0.1% Full Scale
- High linearity of 0.1% Full Scale
- Isolation test voltage 2kVAC for 60s
- Extremely low temperature coefficient of ≤50PPM/°C
- Industrial grade operating temperature range from -40 $^{\circ}\mathrm{C}$ to +85 $^{\circ}\mathrm{C}$
- High reliability, MTBF >500,000 hours
- Low ripple & noise: ≤35mVpp, 20MHz
- ESD protection to IEC/EN61000-4-2, Contact ±4kV with performance Criteria B
- Small footprint DIP Package 26 x 9.5 x 12.5mm
- Signal load capacity ≥2kΩ (@ signal output 10V Max.)
- EN60950 approval

TEMxxxxAN series are analog signal isolation modules with incoming millivolt positive/negative signal input and transformed positive signal output. They are equipped with an efficient built-in micro-power source that supplies additionally power to the internal input signal circuitry. The adopted electromagnetic isolation technology has a better performance, a much higher accuracy and a lower temperature drift in comparison with photo/opto-coupler isolators. This type of product has in addition to low temperature drift and high linearity, a low power consumption and low ripple & noise. They have a two-terminal isolation from signal input to signal output/power input.

Selection Guide						
Certification	Part No.	Power Supply Input Typ. (VDC)	Input Signal	Output Signal	Isolated Power Output (VDC)	
CE	TEM5630AN	24VDC	±75mV	0-5VDC	None	
	TEM6650AN	12VDC	±100mV	0-5VDC	None	
	TEM6640AN	15VDC	±100mV	0-5VDC	None	

Input Specifications						
Item		Operating Conditions	Min.	Тур.	Max.	Unit
	Input voltage		Typ5%	Тур.	Тур.+5%	VDC
Power Input	Input power	Signal full load			1.0	W
	Power supply protection		Input reverse polarity protection			
	Input signal		See selection guide			
Signal Input	Input impedance	in case of max. input of voltage signal	10		-	M Ω
	Over range		-10		+10	V

Output Specifications						
Item		Operating Conditions	Min.	Тур.	Max.	Unit
	Output Signal		See selecti	See selection guide		
Signal Output	Load Capacity	Voltage output	2			ΚΩ
	Ripple & Noise	Bandwidth 20MHz			35	q-qVm

Transmission Specifications					
Item	Operating Conditions	Min.	Тур.	Max.	Unit
Zero Offset		-0.1%FS		+0.1%FS	_
Signal Precision		-0.1%FS		+0.1%FS	_
Temperature Coefficient	Operating temperature range from -40 ~ +85 $^{\circ}$ C			50	PPM/℃
Bandwidth		2	-		KHz
Response Time			-	1	ms

MORNSUN®

MORNSUN GUANGZHOU SCIENCE & TECHNOLOGY CO.,LTD.

Signal conditioning modules





General Specifications					
Item	Operating Conditions	Min.	Тур.	Max.	Unit
Electric Isolation		•	d the signal outpu en signal input terr		•
Isolation Test	Electric strength test for 1 minute with a leakage current <1mA, humidity <70%	2			KVAC
Isolation Resistance	At 500VDC	100			M Ω
Operating Temperature		-40		+85	$^{\circ}$
Transportation and Storage Temperature		-50		+105	$^{\circ}$
Case Temperature Rise	Ta=25 ℃			30	$^{\circ}$
Safety Standard		EN60950			
Safety Certification		EN60950			
Safety Class		CLASS III			
Application Environment		The presence of dust, severe vibration, shock and corrosive gas may cause damage to the product			

Mechanical Specifications			
Case Material	Case Material Black plastic, flame-retardant heat- resistant		
Package	DIP18		
Weight	8g(Typ.)		
Cooling Method Free air convection			

Elect	Electromagnetic Compatibility (EMC)					
	ESD	IEC/EN61000-4-2	Contact ±4kV	perf. Criteria B		
lmmu nity	EFT	IEC/EN61000-4-4	Signal input port ±1kV (see Fig. 3 for recommended circuit)	perf. Criteria B		
1 111 9	Surge	IEC/EN61000-4-5	Signal input port $\pm 1 \text{kV}$ (line-to-ground)(see Fig. 3 for recommended circuit)	perf. Criteria B		

Application Precautions

- 1. Carefully read and follow the instructions before use; contact our technical support if you have any question;
- 2. Do not use the product in hazardous areas;
- 3. Use only DC power supply source for this product. 220VAC power supply is prohibited;
- 4. It is strictly forbidden to disassemble the product privately in order to avoid product failure or malfunction;

After-sales service

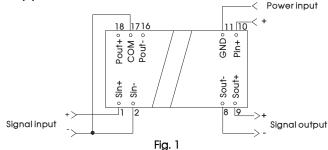
- 1. Factory inspection and quality control are strictly enforced before shipping any product; please contact your local representative or our technical support if you experience any abnormal operation or possible failure of the module;
- 2. The products have a 3-year warranty period, from the date of shipment. The product will be repaired or exchanged free of charge within the warranty period for any quality problem that occurs under normal use.

Applied circuit

Please refer to Isolated Transmitter Application Notes.

Design Reference

1. Wiring diagram for product application



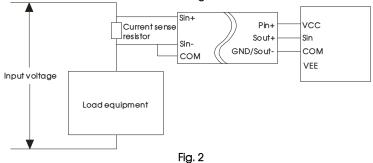
Note: Except for the case shown in application circuit two (Fig.b), pin 2 and pin 17 must be shorted when working.

2. Typical application circuit

Typical application 1: Positive/Negative current signal detection solution

The signal conditioning module TEMxxxxCN can be used to detect the current value in any direction of a loop. As shown below, the current detecting resistor is connected in series and the loop current generates an mV-level voltage signal on the resistor, through the signal conditioning module completes the signal amplification and feed back to the back-end meter.

The value of the resistor, the current range to be tested, and the input range of the signal conditioning module should be matched. For example, if the current of $\pm 5A$ needs to be detected and the signal conditioning module selects the model of ± 100 mV, the detection resistance should be 20m Ω , which could be achieved via the trace length of the PCB.



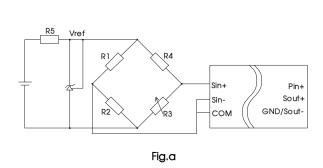
Typical application 2: Pressure detection solution based on resistance bridge

As shown below, the pressure strain resistor is connected as a bridge, and the change of the pressure corresponds to the change of the resistance value. In the above bridge circuit, the change of the resistance will cause the voltage change between pin of Sin+ and Sin-. This voltage is typically mV-level and the signal conditioning module amplifies this mV-level signal to a V-level signal for use by the back end.

$$V\sin = Vref\left(\frac{R3}{R3 + R4} - \frac{R2}{R1 + R2}\right)$$

To match it, let R1=R2=R3=R, R3 is the pressure strain resistance, Vsin is the voltage between Sin+ and Sin- pins. The above equation can be simplified to

$$V\sin = Vref\left(\frac{R}{R+R3} - \frac{1}{2}\right)$$



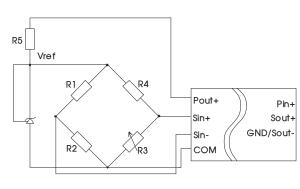
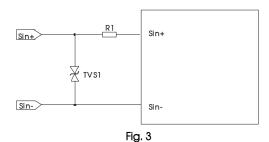


Fig.b

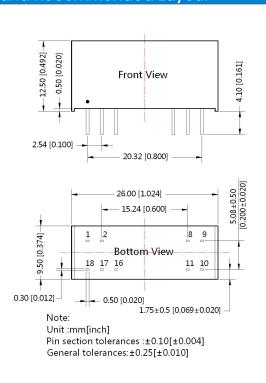
3. EMC compliance circuit

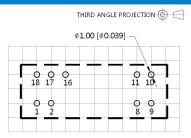


Component	Recommended part, value
R1	12 Ω /2W
TVS1	SMBJ5CA

4. For additional information please find the application notes on www.mornsun-power.com

Dimensions and Recommended Layout





Note : Grid 2.54*2.54mm

Pin-Out			
Pin		Function	
1	Sin+	Signal input(+)	
2	Sin-	Signal input(-)	
8	Sout-	Signal output(-)	
9	Sout+	Signal output(+)	
10	Pin+	Power input(+)	
11	GND	GND	
16	Pout-	Isolation Power output(-)	
17	COM	COM	
18	Pout+	Isolation Power output(+)	

Note: The part of the signal input connection mode for product will be different according to the signal circuit, please refer to the wiring diagram for product application and typical applications.

Notes:

- 1. For additional information on Product Packaging please refer to www.mornsun-power.com. The Packaging bag number: 58240002;
- 2. Unless otherwise specified, parameters in this datasheet were measured under the conditions of Ta=25°C, humidity<75%RH with nominal input voltage and rated output load.
- All index testing methods in this datasheet are based on company corporate standards;
- 4. The above are the performance indicators of the product models listed in this datasheet. Some indicators of non-standard models will exceed the above requirements. For details, please contact our technical staff;
- 5. We can provide product customization service;
- 6. Products are related to laws and regulations: see "Features" and "EMC";
- 7. Our products shall be classified according to ISO14001 and related environmental laws and regulations, and shall be handled by qualified units.

MORNSUN Guangzhou Science & Technology Co., Ltd.

Address: No. 5, Kehui St. 1, Kehui Development Center, Science Ave., Guangzhou Science City, Luogang District, Guangzhou, P. R. China Tel: 86-20-38601850-8801 Fax: 86-20-38601272 E-mail: info@mornsun.cn

MORNSUN®

MORNSUN GUANGZHOU SCIENCE & TECHNOLOGY CO.,LTD.