### **MORNSUN®**

1W isolated DC-DC converter Wide input and regulated single output









#### **FEATURES**

- Ultra compact DIP/SMD package
- Wide 2:1 input voltage range
- Operating ambient temperature range: -40°C ~ +85℃
- I/O isolation test voltage: 1.5K VDC
- Short circuit protection (continuous)
- Industry standard pin-out
- EN62368 approved

WRB\_ST/SD-1WR2 series of isolated 1W DC-DC converter products with a 2:1 input voltage range. The product has a ultra-compact DIP/SMD package, operating temperature of -40°C to +85°C and continuous short circuit protection. The ultra-small dimension design makes the converters an ideal solution for communications, instrumentation and industrial electronics applications.

Selection Guide								
	Input Volta	Input Voltage (VDC) Output				Full Load	Max.	
Certification	Part No.	Nominal (Range)	Max. <sup>®</sup>	Voltage(VDC)	Current (mA) Max./Min.	Noise® (mVp-p) Typ./Max.	Efficiency (%) Min./Typ.	Capacitive Load(µF)
	WRB1203ST/SD-1WR2			3.3	303/15		73/75	2700
	WRB1205ST/SD-1WR2			5	200/10	100/150	75/77	2200
	WRB1212ST/SD-1WR2	12 (9-18)	12 20	12	83/4		77/79	1000
	WRB1215ST/SD-1WR2	(7 10)		15	67/3		78/80	680
OF.	WRB1224ST/SD-1WR2			24	42/2		74/76	470
CE	WRB2403ST/SD-1WR2			3.3	303/15	50/100	73/75	2700
	WRB2405ST/SD-1WR2			5	200/10		75/77	2200
	WRB2412ST/SD-1WR2		24 (18-36) 40	12	83/4		76/78	1000
	WRB2415ST/SD-1WR2	(10 00)		15	67/3		76/78	680
	WRB2424ST/SD-1WR2			24	42/2		75/77	470

Notes: ①Exceeding the maximum input voltage may cause permanent damage;

@Ripple & noise testing condition at nominal input voltage and 5%-100% load, the "tip and barrel" method is used for ripple and noise test, please refer to DC-DC Converter Application Notes for specific information.

Input Specifications						
Item	Operating Conditions	Min.	Тур.	Max.	Unit	
Input Current (full load (no-load)	12VDC input voltage		111/15	114/30		
Input Current (full load/no-load)	24VDC input voltage		55/6	57/10	mA	
Reflected Ripple Current	12VDC input voltage		40	-	ША	
Reflected Ripple Culteril	24VDC input voltage		55			
Surge Voltage (1sec. max.)	12VDC input voltage	-0.7		25		
Surge vollage (1sec. max.)	24VDC input voltage	-0.7		50	VDC	
Ctart up Voltage	12VDC input voltage			9	VDC	
Start-up Voltage	24VDC input voltage			18		
Input Filter Capacitance filter						
Hot Plug	Unavailable					

Output Specifications						
Item	Operating Condition	ns	Min.	Тур.	Max.	Unit
Voltage Accuracy	5%-100% load, input vo	oltage range		±1	±3	
	land to alternative	3.3VDC output		±5	±7	
No-load Output Voltage Accuracy	Input voltage range Others		±1.5	±5	%	
Linear Regulation	Input voltage variation	from low to high at full		±0.2	±0.5	

**MORNSUN®** 

MORNSUN GUANGZHOU SCIENCE & TECHNOLOGY CO.,LTD.

# DC/DC Converter WRB\_ST/SD-1WR2 Series

# **MORNSUN®**

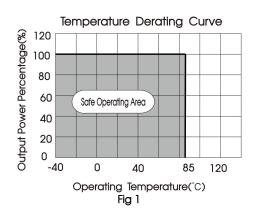
Load Regulation	5%-100% load	 ±0.5	±l	%
Transient Recovery Time	OFFICIAL states are supported.	 1	3	ms
Transient Response Deviation	25% load step change	 ±2.5	±5	%
Temperature Coefficient	Full load	 	±0.03	%/℃
Short-circuit Protection		Continuous,	self-recovery	

General Specifications					
Item	Operating Conditions	Min.	Тур.	Max.	Unit
Isolation	Input-output Electric Strength test for 1 minute with a leakage current of 1mA max.	1500			VDC
Insulation Resistance	Input-output insulation at 500VDC	1000			ΜΩ
Isolation Capacitance	Input-output capacitance at 100KHz/0.1V		100		pF
Operating Temperature	See Fig. 1	-40		+85	$^{\circ}$
Storage Temperature		-55		+125	
Pin Soldering Resistance Temperature	Soldering spot is 1.5mm away from case for 10 seconds			+300	℃
Reflow Soldering Temperature \$245℃, duration \$60s m over 217℃, see also IPC/JEDEC J-STD-020D.1					
Storage Humidity	Non-condensing			95	%RH
Switching Frequency (PFM Mode)	Full load, nominal input voltage	-	300		KHz
MTBF	MIL-HDBK-217F@25℃	1000			K hours

Mechanical Specifications				
Case Material	Black flame-retardant and hea	Black flame-retardant and heat-resistant plastic		
Dimension	WRB_SD-1WR2	14.00 x 14.00 x 9.00 mm		
Differsion	WRB_ST-1WR2	15.00 x 14.00 x 9.10 mm		
Weight	2.2g(Typ.)	2.2g(Typ.)		
Cooling Method	Free air convection	Free air convection		

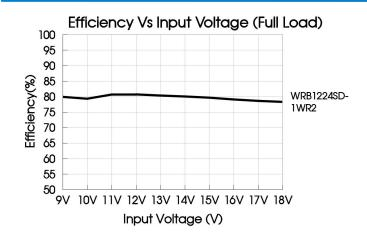
Electrom	agnetic Comp	atibility (EMC)		
Emissions CE		CISPR32/EN55032	CLASS B (see Fig. 3-2) for recommended circuit)	
ETTISSIOTIS	RE	CISPR32/EN55032	CLASS B (see Fig. 3-2) for recommended circuit)	
	ESD	IEC/EN61000-4-2	Contact ±6KV	perf. Criteria B
	RS	IEC/EN61000-4-3	10V/m	perf. Criteria A
Immunity	EFT	IEC/EN61000-4-4	±2KV (see Fig. 3-① for recommended circuit)	perf. Criteria B
	Surge	IEC/EN61000-4-5	line to line ±2KV (see Fig. 3-1) for recommended circuit)	perf. Criteria B
	CS	IEC/EN61000-4-6	3 Vr.m.s	perf. Criteria A

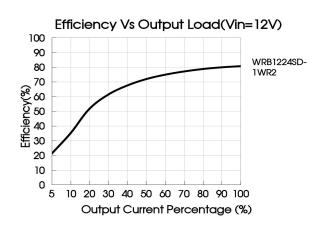
### **Product Characteristic Curve**

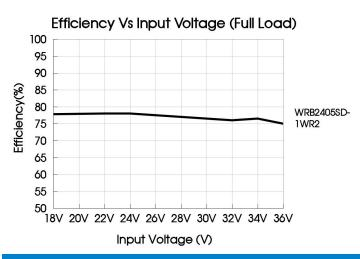


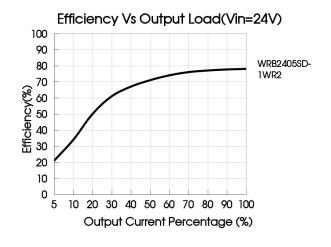
**MORNSUN®** 

## **MORNSUN®**





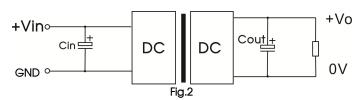




#### Design Reference

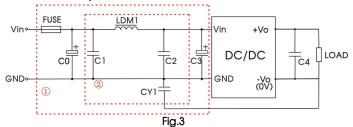
#### 1. Recommended circuit

All the DC/DC converters of this series are tested before delivery using the recommended circuit shown in Fig. 2. Input and/or output ripple can be further reduced by appropriately increasing the input & output capacitor values Cin and Cout, connecting a "Y" capacitor between input "GND" and output "0V", and/or by selecting capacitors with a low ESR (equivalent series resistance). Also make sure that the capacitance is not exceeding the max. capacitive load value of the product.



Vin(VDC)	12	24
Cin	47uF/25V	47uF/50V
Vo(VDC)	3.3, 5	12, 15, 24
Cout	100uF/6.3V	27uF/35V

#### EMC compliance circuit



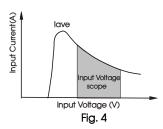
Parameter o	description:
D 111	

diamoro	acochphorn.			
Part No.	Vin:12VDC	Vin:24VDC		
FUSE	slow blow, choose according to actual input cur			
C0	1000µF/25V	680µF/50V		
C1	4.7μF/50V			
LDM1	15µH			
C2	4.7μF/50V			
C3	330µF/50V			
CY1	InF/2KV			
C4	Refer to the Cout Fig.2			

#### 3. Input current

When the electricity is provided by the unstable power supply, please make sure that the range of the output voltage fluctuation and the ripple voltage of the power supply do not exceed the indicators of the modules. Input current of power supply should afford the flash startup current of this kind of DC/DC module(see Fig. 4).

Generally:Vin=12V series | lave =205mA Vin=24V series | lave =104mA



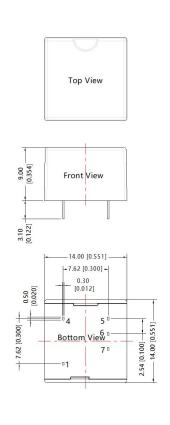
#### 4. Output load requirements

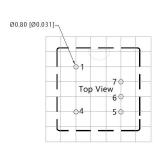
When using, the minimum load of the module output should not be less than 5% of the nominal load. In order to meet the performance parameters of this datasheet, please connect a 5% dummy load in parallel at the output end, the dummy load is generally a resistor, please note that the resistor needs to be used in derating.

 For additional information please refer to DC-DC converter application notes on www.mornsun-power.com

#### **Dimensions and Recommended Layout**

WRB\_SD-1WR2 series





THIRD ANGLE PROJECTION (

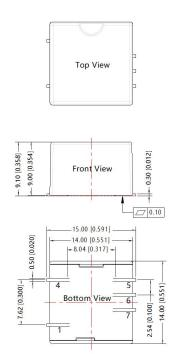
Note: Grid 2.54\*2.54mm

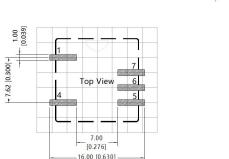
	Pin-Out
Pin	Function
1	GND
4	Vin
5	+Vo
6	NC
7	0V

Note: Unit: mm[inch]

Pin diameter tolerances: ±0.10[±0.004] General tolerances: ±0.50[±0.020]

#### WRB\_ST-1WR2 series





THIRD ANGLE PROJECTION

Note: Grid 2.54\*2.54mm

	Pin-Out		
Pin Function			
1	GND		
4	Vin		
5	+Vo		
6	NC		
7	0V		

Note:

Unit: mm[inch]

Pin diameter tolerances: ±0.10[±0.004] General tolerances: ±0.50[±0.020]

#### Notes:

- For additional information on Product Packaging please refer to www.mornsun-power.com. Packaging bag number: 58210095, Roll packaging bag number: 58210094;
- 2. Recommend to use module with more than 5% load, if not, the ripple of the product may exceeds the specification, but does not affect the reliability of the product;
- 3. The maximum capacitive load offered were tested at input voltage range and full load;
- 4. Unless otherwise specified, data in this datasheet should be tested under the conditions of Ta=25°C, humidity<75%RH with nominal input voltage and rated load;
- 5. All index testing methods in this datasheet are based on company corporate standards;
- 6. We can provide product customization service, please contact our technicians directly for specific information;
- 7. Products are related to laws and regulations: see "Features" and "EMC";
- Our products shall be classified according to ISO14001 and related environmental laws and regulations, and shall be handled by qualified units.

### MORNSUN Guangzhou Science & Technology Co., Ltd.

Address: No. 5, Kehui St. 1, Kehui Development Center, Science Ave., Guangzhou Science City, Huangpu District, Guangzhou, P. R. China Tel: 86-20-38601850 Fax: 86-20-38601272 E-mail: info@mornsun.cn www.mornsun-power.com

**MORNSUN®** 

MORNSUN GUANGZHOU SCIENCE & TECHNOLOGY CO.,LTD.